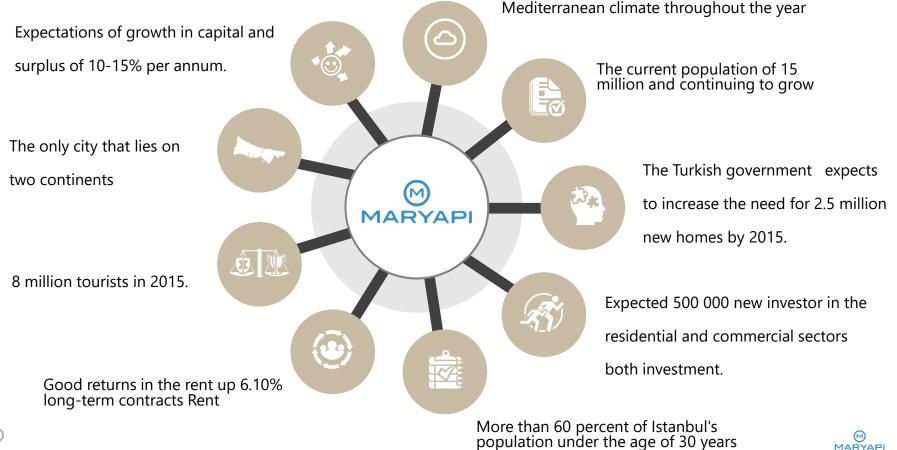
$\frac{divan}{residence} \quad at G || TOWER$



Real Residence Experience



Why Istanbul?



MARYAPI

• 03 •

Grand Istanbul Projects

Istanbul mega-projects that would give the Turkish economy dynamic as the real estate sector also



Istanbul Canal project (Bosphorus II)



Third Bosphorus Bridge



Istanbul's Third Airport



The new subway lines and public transport network








ABOUT G TOWER

Divan Residence at G Tower will add value to both its location to the city , and to your life with its ostentatious and modern architectural style .

The Günesli Basın Express Road region , where the project is located in , has increased by more than 300% in value in only 3 years by being close to the Atatürk Airport, which is the largest airport in Istanbul, and being on the connection of the E-5 and TEM highways, and also with the good quality projects rising in the region with the transformation of the region.





" HOTEL CONCEPT "

In Divan Residence at G Tower, you will find the experience of real residence instead of only residence, and with the "Hotel Concept " services, a high value will be added to your new life.

CONCIERGE SERVICES

- Directing a telephone call Receiving faxes and messages
- Currency exchange ATM Wake up service
- Reservation services

RENTING CARS

• Flights • Helicopter • Yacht • Limousine • Car with driver

ORGANIZATION SERVICES

- Handy Man Invoice payment Fuel filling
- Private shopping Pick-up Courier, post services
- Shopping Services Pet sitting Child care Housekeeping
- Dry-cleaning Airport transfer



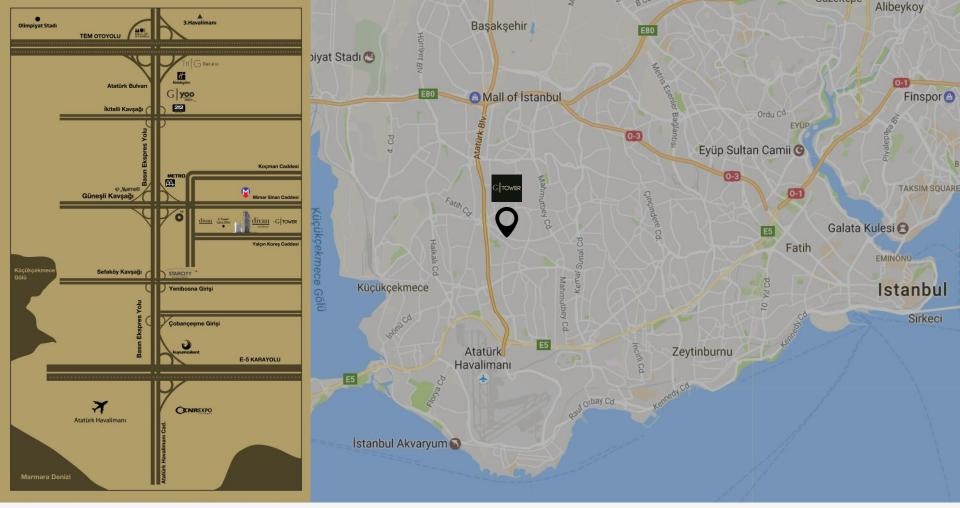


PROJECT LOCATION

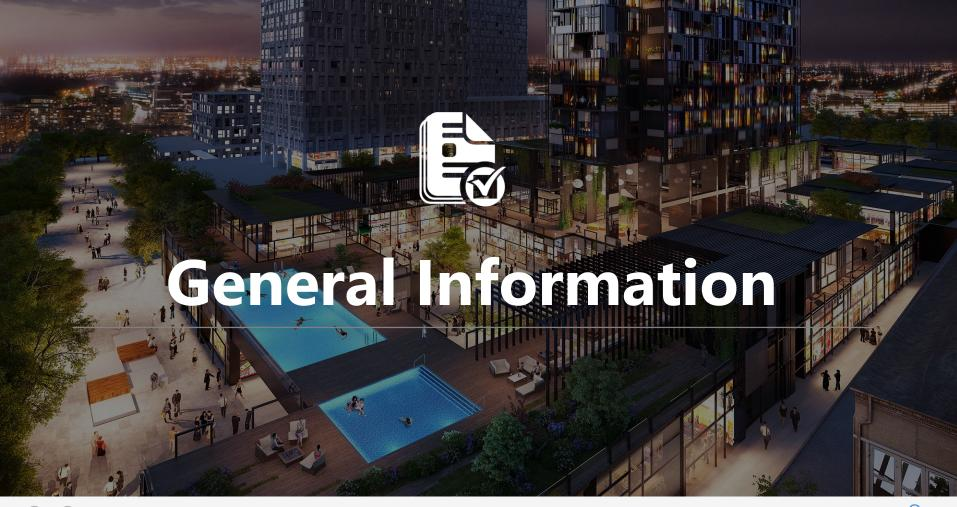
Divan Residence at G Tower, which is located on the Basın Express Road connecting to the E-5 and TEM in Günesli, makes you feel close to each point in the city.

- ✓ Direct link to the newly built metro line
- ✓ Basın Express : 2 minutes
- ✓ TEM : 4 minutes
- ✓ E5 : 4 minutes
- ✓ Atatürk Airport : 5 minutes
- ✓ Airport Aksaray : metro line : 5 minutes











LOCATION	Istanbul – Basin Express	
NO. OF UNITS	432	GTOWER
FLAT TYPES	1+1 , 1.5+1 , 2+1	
AREA RANGE	61 – 200 m2	
NO. OF BLOCKS	1	
CONSTRUCTION AREA	71.200 m2	
DELIVERY DATE	September 2018	












Floor Plans





TYPICAL FLOOR PLAN - ODD LEVELS





TYPICAL FLOOR PLAN - EVEN LEVELS









